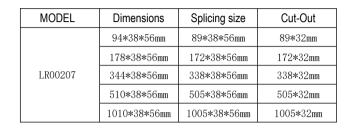
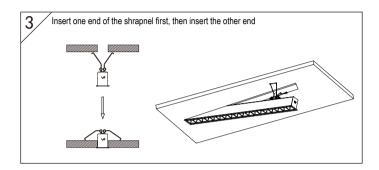
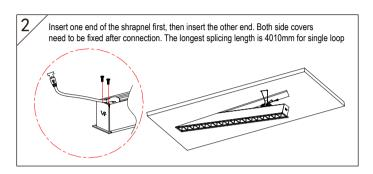
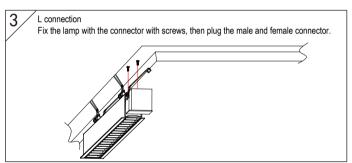


Mizar38 recessed series installation instructions

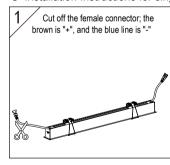




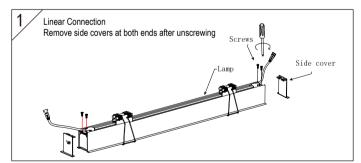




I Installation Instructions for single lamp((constant voltage):



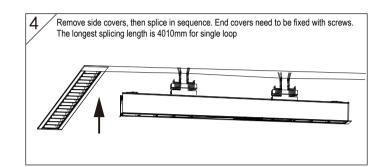


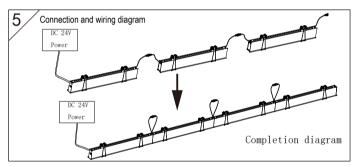


II Installation for Connection:

3.

1

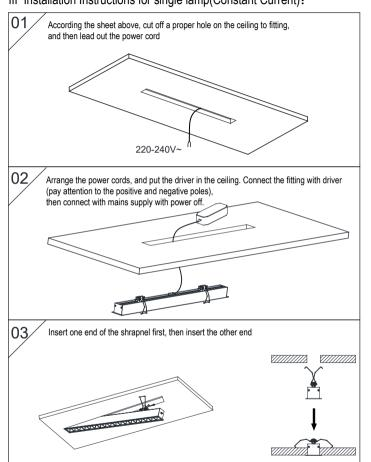


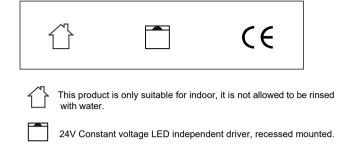


Precautions:

- 1. Please perform wiring and installation work when the power is off!
- 2. Make holes in the ceiling according to the cutout of the corresponding model
- 3. The wiring terminals are not load-bearing, and the wires shall not be lifted during installation!
- 4. The maximum total length of splicing cannot exceed 5 meters.
- 5. T-shaped splicing and cross-shaped splicing can be spliced according to L-shaped splicing.
- 6. The specific appearance is subject to the actual product!

III Installation Instructions for single lamp(Constant Current):





Do not clean LED chip and reflector with hand or towel!







- Use only drivers that comply with IEC or CE safety standards.
- Check if the power supply match with the luminaire.
- Must consider the maximum current value displayed on the label of the luminaire.
- The voltage displayed on the luminaire is not used to select the constant voltage driver, but the voltage covered by the selected constant current driver.
- Take suitable ESD measures to avoid touching bare conductors.
- LED chips can be damaged if be in touch with chemical material or gas. Therefore, it is not allowed to clean the LED housing or luminaire by chemicals.
- The following items are confirmed to have negative impact on the performance of the luminaire, avoid to keep luminaire in the same circumstance with them.
- Methyl acetate or ethyl acetate (i.e., nail polish remover)
- Cvanoacrylates (i.e., "Superglue")
- Glycol ethers (including Radio Shack ® Precision Electronics
- Cleaner dipropylene glycol monomethyl ether)
- Formaldehyde or butadiene (including Ashland PLIOBOND ® adhesive)
- Dymax 984-LVUF conformal coating
- Loctite Sumo Glue Loctite 384 adhesive Loctite 7387 activator
- Gorilla Glue Bleach, Bleach-containing cleaners, sprays
- Remove the insulation material from the luminaire or provide enough space so that the temperature raising will not overpass the limited TC.
- LED chip is very sensitive to switching transients, therefore, LED lamps and appliances must be connected after power cut off, no hotswappable.
- Recommends using the driver indicated on the luminaire manual.
- Must consider the polarity of the product.
- -If the external flexible cable or cord of this lamp is damaged, the cord should be replaced by the manufacturer or its service agent or a similarly qualified person
- -The light source in this lamp should be replaced by the manufacturer or its service agent or a similarly qualified person

7.